

Your success. Our priority.

Spotlight on Multi Asset

Emily Hitch – Client Director Toby Nangle – Global Head of Asset Allocation

For professional investors only

7 October 2021





Absolute equity valuations are historically high History is not on the side of those looking for strong returns

Shiller Total Return CAPE ratio and 10yr Subsequent Returns since 1945

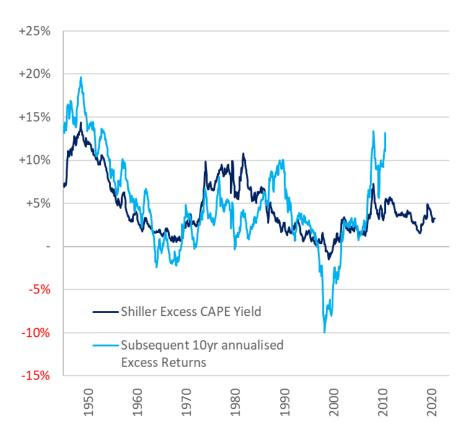


- Valuations appear high in absolute terms for equities versus history, especially in the United States.
- High absolute valuation starting points have historically been attached to lower subsequent medium-term returns.
- Some long-term measures of valuation like Shiller's Cyclically Adjusted Price Earnings Ratio are consistent with a very poor outlook for equity returns.
- But equity valuations do not exist in a vacuum.



Relative equity valuations are middling Equity valuations don't exist in a vacuum

Shiller Excess CAPE yield and 10yr Subsequent Excess Returns since 1945



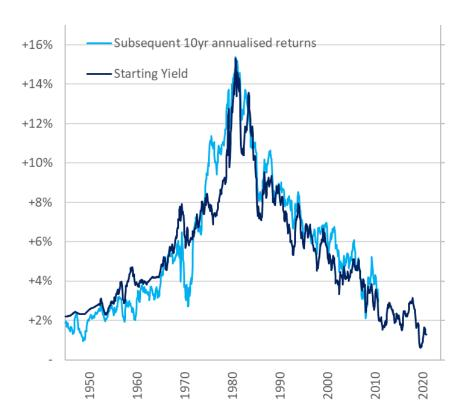
- Equity earnings yields are fairly middling versus bonds.
- The relationship between excess returns to bonds and valuation against them is variable.
- Some long-term measures of relative valuation against bonds like Shiller's Cyclically Adjusted Price Earnings Ratio are consistent with a reasonable outlook for equity returns versus bonds.

Source: Columbia Threadneedle Investments, Robert Shiller, 17 September 2021. Please note performance targets may not be attained.



The next ten years for public markets? Low bond yields are not a good place to start

10yr US Treasury Yields and 10yr Annualised Subsequent Returns since 1945



- Forecasting bond returns in the short-term can be tricky.
- Forecasting bond returns over the long-term is not complicated or controversial.
- Structural economic challenges contributing to the low yield environment:
 - Demographics: ageing population eager to save
 - Debt: servicing requirements reduces rate which 'bites'
 - Distribution: local and global
- Threats to the low yield environment:
 - Stronger growth raises neutral real rate (new fiscal paradigm, fourth industrial revolution)
 - Deglobalisation raises local market inflation risk premia
 - Deanchored inflation expectations raises inflation
- Low returns from bond markets, at best.

Source: Columbia Threadneedle Investments, Robert Shiller, 17th September 2021. Please note performance targets may not be attained.



Whither bond yields? The US as monetary hegemon

US Treasury 5y5y forwards vs Long-run FOMC Dot, 2011-21



- The Taper tantrum of 2013 scarred the FOMC meaningfully.
 - Bonds sold-off, EM was smashed and financial conditions in aggregate tightened more than desired.
- As we approach taper announcement (November basecase?), should we brace for similar?
- Five-year five-year forwards have been approximately contained by the FOMC long-term dot over the past decade.
 - In 2013 5y5y were 130bps below Fed LT dot
 - Today 5y5y are 40bps below
- Threats to the median dot:
 - Effective US fiscal; new global fiscal consensus;
 - Deanchored inflation expectations.
- Hard to see UST offering 'value', but a bigger place in portfolios 40bps north of here?

Source: Bloomberg and Columbia Threadneedle Investments, 4 October 2021.



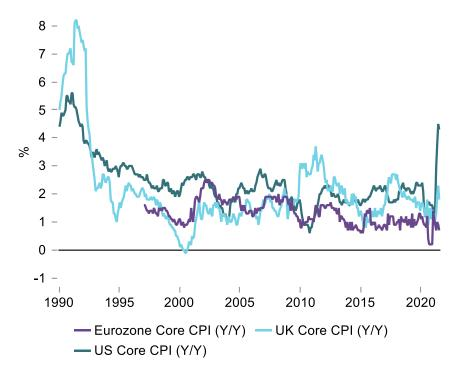
Inflation risk?

To us, inflationary risks appear transitory

- Short-term risks
 - Capacity loss
 - Bottlenecks
 - Increased costs from COVID
 - Less globalisation
 - Environmental/regulatory costs
 - Raw material prices
 - E.G.
 - Seen a spike in inflation in US largely driven by 2nd hand car and airline ticket prices (both hit 10%)
 - In UK shortage of truck drivers becoming an issue
- We do not expect a material increase over the medium term
 - Capacity restored
 - Long-term deflationary forces return
 - Productivity improvements in the pipeline, e.g. automatic supermarket checkouts, drone delivery, driverless cars, app ordering

Eurozone, UK and US Core Inflation:

Range bound between 2000 and 2020

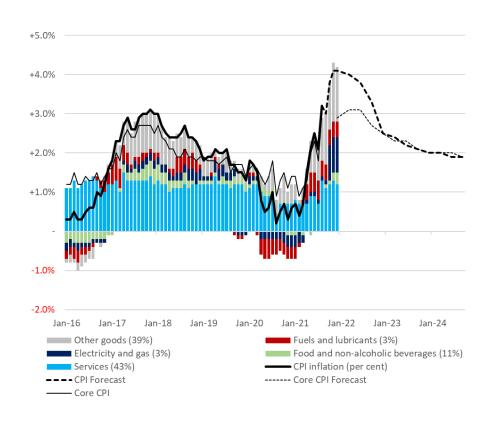


COLUMBIA THREADNEEDLE

Inflation risk?

Case study: UK

UK CPI 2016-2021



Base case:

- Reopening spike to mean-revert as labour supply bottlenecks resolve
 - Restaurants @ 8%
 - Hotels @ 12%
 - Second hand cars @ 18%
- Higher electricity prices, international logistics costs take time to work through
 - Fuel @ 18%
 - Electricity projected to be +30%
 - Furniture @ 8%

Upside risks:

- Boot-strapped one-offs continue to domino through until deglobalisation matures into a more permanently volatile inflation environment.
- The re-opening experience post-World War II serves as a good model.

Source: Bank of England and Columbia Threadneedle Investments, 5 October 2021.



Important information

For use by professional clients and/or equivalent investor types in your jurisdiction (not to be used with or passed on to retail clients)

For marketing purposes.

Past performance is not a guide to future performance. The value of investments and any income is not guaranteed and can go down as well as up and may be affected by exchange rate fluctuations. This means that an investor may not get back the amount invested. Your capital is at risk.

Where references are made to portfolio guidelines and features, these are at the discretion of the portfolio manager and may be subject to change over time and prevailing market conditions. Actual investment parameters will be agreed and set out in the prospectus or formal investment management agreement. Please note that the performance targets may not be attained.

The analysis included in this document has been produced by Columbia Threadneedle Investments for its own investment management activities, may have been acted upon prior to publication and is made available here incidentally. Any opinions expressed are made as at the date of publication but are subject to change without notice and should not be seen as investment advice. Information obtained from external sources is believed to be reliable but its accuracy or completeness cannot be guaranteed.

Any opinions expressed are made as at the date of publication but are subject to change without notice. This presentation includes forward looking statements, including projections of future economic and financial conditions. None of Columbia Threadneedle Investments, its directors, officers or employees make any representation, warranty, guaranty, or other assurance that any of these forward looking statements will prove to be accurate.

The mention of any specific shares or bonds should not be taken as a recommendation to deal.

This presentation and its contents are confidential and proprietary. The information provided in this presentation is for the sole use of those attending the presentation. It may not be reproduced in any form or passed on to any third party without the express written permission of Columbia Threadneedle Investments. This presentation is the property of Columbia Threadneedle Investments and must be returned upon request. This presentation is not investment, legal, tax, or accounting advice. Investors should consult with their own professional advisors for advice on any investment, legal, tax, or accounting issues relating an investment with Columbia Threadneedle Investments.

In the UK issued by Threadneedle Asset Management Limited, registered in England and Wales, No. 573204. Registered Office: Cannon Place, 78 Cannon Street, London EC4N 6AG. Authorised and regulated in the UK by the Financial Conduct Authority.

In the EEA: Issued by Threadneedle Management Luxembourg S.A. Registered with the Registre de Commerce et des Sociétés (Luxembourg), Registered No. B 110242 44, rue de la Vallée, L-2661 Luxembourg, Grand Duchy of Luxembourg.

In the Middle East: this document is distributed by Columbia Threadneedle Investments (ME) Limited, which is regulated by the Dubai Financial Services Authority (DFSA). For Distributors: This document is intended to provide distributors' with information about Group products and services and is not for further distribution. For Institutional Clients: The information in this document is not intended as financial advice and is only intended for persons with appropriate investment knowledge and who meet the regulatory criteria to be classified as a Professional Client or Market Counterparty and no other Person should act upon it.

In Switzerland: Threadneedle Asset Management Limited. Registered in England and Wales, Registered No. 573204, Cannon Place, 78 Cannon Street, London EC4N 6AG, United Kingdom. Authorised and regulated in the UK by the Financial Conduct Authority. Issued by Threadneedle Portfolio Services AG, Registered address: Claridenstrasse 41, 8002 Zurich, Switzerland.

Columbia Threadneedle Investments is the global brand name of the Columbia and Threadneedle group of companies.